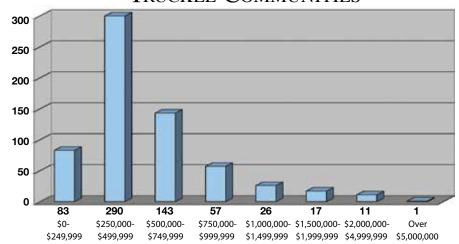
EXCEPTIONAL RESULTS. AND MORE.

Properties Sold • January 1 – December 31, 2011

TRUCKEE COMMUNITIES



Tahoe Donner Market Statistics 2011



Leisn

Price Range	Properties Sold	DOM	Avg. List Price	Avg. Sold Price	Sold SF Pricing
\$0 - \$499,999	106	77	\$418,052	\$401,053	\$237.81
\$500,000 - \$749,99	9 84	85	\$621,668	\$596,659	\$253.73
\$750,000 - \$949,00	0 17	90	\$851,355	\$821,647	\$278.59
\$950,000	11	143	\$1,131,809	\$1,061,454	\$292.30

Truckee Sales Statistics • 2010 – 2011 Price Comparisons*

TRUCKEE - SFR	2011	2010		TRUCKEE - Condos	2011	2010	
Volume	\$348,943,433	\$341,094,435	2%	Volume	\$74,008,791	\$98,532,065	-25%
Units	620	547	13%	Units	187	194	-4%
Median Price	438,166	485,000	-10%	Median Price	320,000	345,000	-7%
Average Price	562,811	623,573	-10%	Average Price	395,768	507,897	-22%
Units Under \$1 Mil	565	484	17%	Units Under \$500	155	150	3%
Units Over \$1 Mil	55	63	-13%	Units Over \$500	32	44	-27%

Information gathered from TSMLS 12/31/2011

Alison Elder
Tahoe@AlisonElder.com
ElderGroupTahoeRealEstate.com



Elder Group

Office 530.582.8103 Fax 530.579.8377

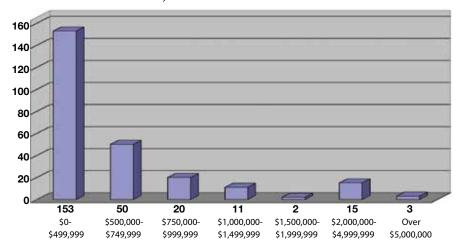


EXCEPTIONAL RESULTS. AND MORE.

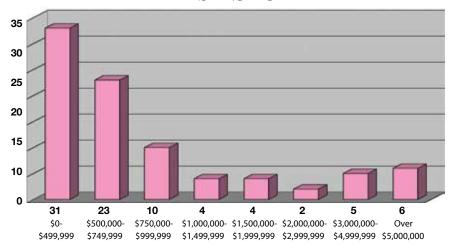
PROPERTIES SOLD

Single Family • January 1 – December 31,2011

TAHOE CITY, WEST AND NORTH SHORE



EAST SHORE



Information gathered from Incline Village, Tahoe Sierra, Sierra Nevada, NNRMLS and South Lake Tahoe Board of Realtors MLS 12/31/2011





Elder Group

Office 530.582.8103 Fax 530.579.8377

